# Limni 135 island bath

Collection: Elevate

Former name: Paxi Island bath



## Island inset bath • 1700 mm

- super-ellipse design with smooth, clean lines
- white sanitary grade acrylic
- resists chipping, natural slip resistance
- high gloss finish
- excellent heat retention properties
- solid base support
- full resin reinforced
- suitable for island installation
- overflow option available

## Order codes

#### NO OVERFLOW

191855 Limni 135 island bath, 1700mm

## WITH OVERFLOW OPTION

192247 Limni 135 island bath, 1700mm, with overflow hole

Order Bath Wastes and FlexiWaste Bath Kits and Overflow Kits separately.

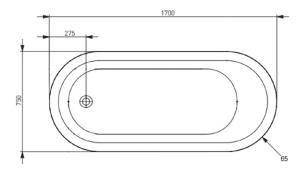
## **Product details**


WASTE Suits standard 40 mm waste (not supplied).

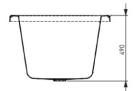
OVERFLOW Optional overflow.

FIXING Use acetic cured silicone sealant. Do not use epoxy type adhesives.

Always use the actual product to verify cutout.









Limni 135



## Please note

- All measurements are in millimetres.
- Dimensions are nominal and subject to normal manufacturing variations.
- Fixing: Use silicone sealant. Do not use epoxy type adhesives.
- Specifications may vary without notice as part of our continuous improvement practices.
- Clean with a damp cloth. Do not use abrasive cleaners, liquids or pastes.